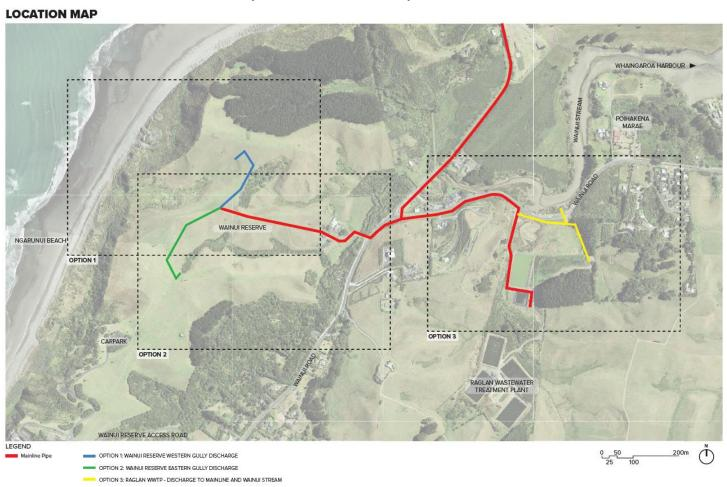




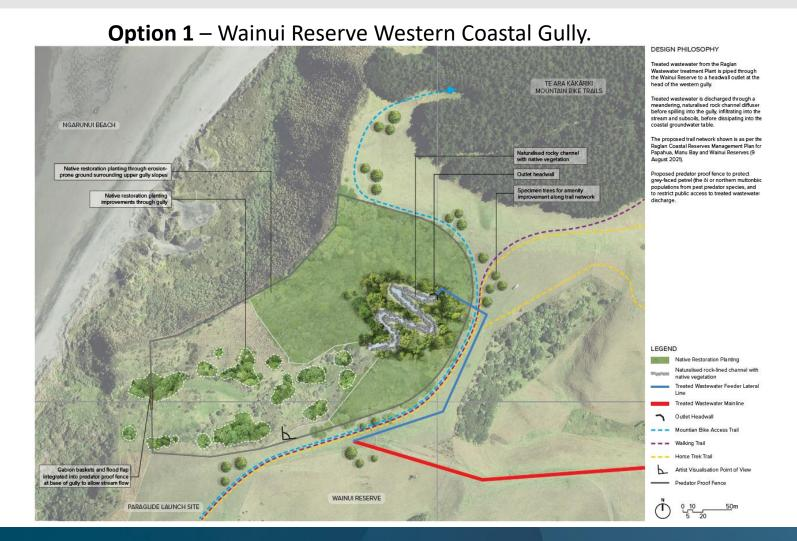
Recap on Investigations and Studies

Land contact concepts were developed for 3 locations.





Preferred Option





Preferred Option

Option 1 – Wainui Reserve Western Coastal Gully.


OPTION 1 ARTISTS IMPRESSION



- Tainui o Tainui support
- Avoids discharge to the Wainui Stream
- Provides land contact
- Land is available/feasible solution
- Additional benefit of gully restoration opportunities



Technical Work being Progressed for Option 1



Working with WDC Open Spaces team

"Council may investigate alternative landuse such as irrigation of highly treated, reclaimed wastewater, however alternative landuses shall not impact on recreational activities that align with the primary purpose of the reserve"

Technical Work being Progressed for Option 1



Raglan Coastal Reserve Management Plan

Wainui Reserve cultural and historical heritage sites

- Warren Gumbley has been engaged to do an archaeological assessment of the discharge site and pipeline corridor.
- Geotechnical and hydrogeological site investigations and monitoring
- Ecological impact assessment
- Water quality and public health assessments
- Air discharge assessment
- Progressing concept design of the discharge
- Ongoing iwi, stakeholder and community engagement



Consent Strategy



- Complete technical investigations over the next 3 months
- Lodge consent application for discharges relating to the WWTP early 2025
 - Discharge to land and within the CMA
 - Discharge to air at the WWTP and at the discharge site
- Consents for the construction of the discharge solution and pipeline conveyance. such as earthworks consents.
- These will be sought closer to the time of construction.



Progress Update - Raglan WWTP Membrane Bioreactor





Progress Update - Raglan WWTP Membrane Bioreactor

