Service Request Time Frames By Ward for

Date Range: 01/10/2017

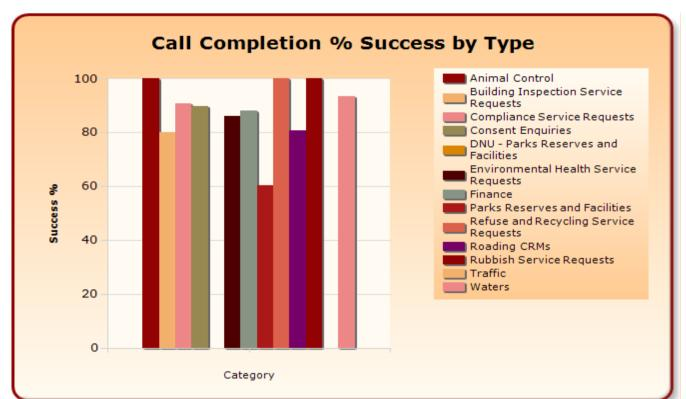
RAGLAN

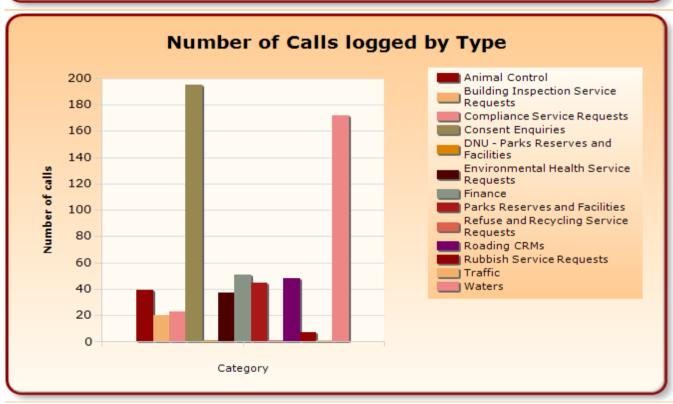
Waikato


The success rate excludes Open Calls as outcome is not yet known.

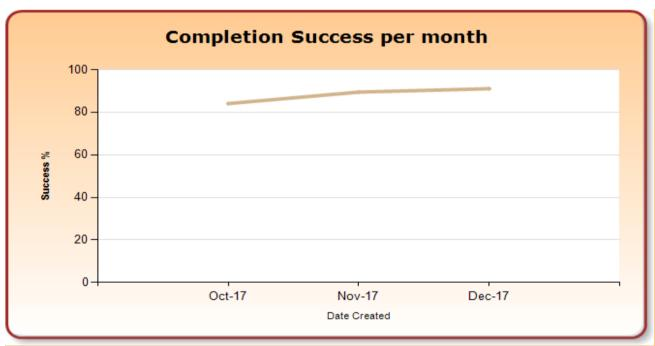
31/12/2017

2/13/2018 10:09:42 AM









			Open		Closed		
Closed Calls are those calls logged during the time period that are now closed.	Open Calls are all the calls open for the ward and may have been logged at any time.	Number of Calls	Open Calls Over	Open Calls Under	Closed Calls Over	Closed Calls Under	Success Rate
Animal Control							
	Summary	39		4		35	100.00%
	Animal Charges	4				4	100.00%
	Dog / Cat Trap Required Dog Property Visit	3		2		1 7	100.00%
	Dog Straying - Current	8 6		1		7	100.00% 100.00%
	Dog Straying - Current Dog Straying - Historic	2				6	100.00%
	Dog Surrender	1				1	100.00%
	Dog Welfare - Not immediate					ı	
	threat to life	1		1			NaN
	Dog/Animal Missing	4				4	100.00%
	Dogs Aggression - Historic	4				4	100.00%
	Dogs Barking Nuisance	5				5	100.00%
	Livestock Trespassing -	1				1	100.00%
	Current	<u>'</u>				<u>'</u>	100.0070
Building Inspection							
Service Requests	Summary	20	1	9	2	8	80.00%
	Building Inspection Service Requests	20	1	9	2	8	80.00%
Compliance	Requests						
Service Requests	Summary	23		1	2	20	90.91%
· ·	Compliance - Animal By Law	1		 1			NaN
	Compliance - Unauthorised Activity	12		<u> </u>		12	100.00%
	Compliance - Urban Fire Hazard (Dry conds only)	1			1		0.00%
	Illegal parking	9			1	8	88.89%
Consent Enquiries							
	Summary	195		10	19	166	89.73%
	Onsite Services	10			1	9	90.00%
	Planning Process	22		3	1	18	94.74%
	Property Information Request	70		1	1	68	98.55%
	Rural Rapid Number assignment & purchase of	3			2	1	33.33%
	plates Zoning and District Plan Enquiries	90		6	14	70	83.33%
DNU - Parks							
Reserves and Facilities	Summary	1	1				NaN
	Trimming of vegetation - Urban	1	1				NaN
Environmental							
Health Service	Summary	37		1	5	31	86.11%
Requests	Environmental Health Complaint	2			2		0.00%
	Noise Complaint - Environmental Health	3		1	1	1	50.00%
	Noise complaints straight to contractor	32			2	30	93.75%
Finance	Summary	51			6	45	88.24%
	Rates query	51			6	45	88.24%

Parks Reserves							
and Facilities	Summary	45		2	17	26	60.47%
	Parks & Reserves - Buildings	6		2	2	2	50.00%
	Parks & Reserves - Council owned land	4			1	3	75.00%
	Parks & Reserves - Graffiti	3				3	100.00%
	Parks & Reserves - Park Furniture	2				2	100.00%
	Parks & Reserves - Raglan Wharf Issues	1				1	100.00%
	Parks & Reserves - Reserve Issues	25			13	12	48.00%
	Parks & Reserves - Urgent Public Toilet Issues	2			1	1	50.00%
	Parks & Reserves-Council owned buildings on reserv	2				2	100.00%
Refuse and Recycling Service Requests	Summary	1				1	100.00%
	Recycling Not Collected	1				1	100.00%
Roading CRMs	. 0						
· ·	Summary	48	1	16	6	25	80.65%
	Bridge Maintenance Non- Urgent	1		1			NaN
	Footpath Maintenance - Non_Urgent	1				1	100.00%
	New Vehicle Entrance Request	2		2			NaN
	Request 4 new street light path sign etc	1		1			NaN
	Road Culvert Maintenance	10		4	2	4	66.67%
	Road Marking Sign & Barrier Maint Marker Posts	1				1	100.00%
	Road Safety Issue Enquiries	1				1	100.00%
	Roading Work Assessment Required - OnSite 5WD	21	1	6	2	12	85.71%
	Routine Roading Work Direct to Contractor 5WD Comp	3				3	100.00%
	Street Light Maintenance	2		2			NaN
	Urgent - Footpath Maintenance	1			1		0.00%
	Vegetation Maintenance	4			1	3	75.00%
Rubbish Service							
Requests	Summary	7		1		6	100.00%
	Abandoned Vehicle	4		1		3	100.00%
	Illegal Rubbish Dumping	3				3	100.00%
Traffic							
	Summary	1	1				NaN
	Illegal parking	1	1				NaN

Waters							
	Summary	172	3	14	10	145	93.55%
	3 Waters Enquiry	22	2		4	16	80.00%
	3 Waters Safety Complaint - Non Urgent	2				2	100.00%
	Drinking water billing	26		3		23	100.00%
	Drinking Water Final Meter Read	31		9		22	100.00%
	Drinking Water Major Leak	6	1			5	100.00%
	Drinking Water minor leak	36			1	35	97.22%
	Drinking Water quality	2			1	1	50.00%
	Drinking Water Quantity/Pressure	2				2	100.00%
	Fix Water Toby	7				7	100.00%
	New Drinking Storm Waste water connections	3				3	100.00%
	No Drinking Water	9			1	8	88.89%
	Stormwater Blocked pipe	1				1	100.00%
	Stormwater Open Drains	2		1	1		0.00%
	Stormwater Property Flooding	4		1	2	1	33.33%
	Wastewater Odour	10				10	100.00%
	Wastewater Overflow or Blocked Pipe	3				3	100.00%
	Wastewater Pump Alarm	1				1	100.00%
	Waters Pump Station jobs - only for internal use	5				5	100.00%
Total		640	7	58	67	508	88.35%